Clarendon School District No. 6

Monroe County, Arkansas

Regulatory Basis Financial Statements and Other Reports

June 30, 2023



LEGISLATIVE JOINT AUDITING COMMITTEE

CLARENDON SCHOOL DISTRICT NO. 6 MONROE COUNTY, ARKANSAS TABLE OF CONTENTS JUNE 30, 2023

Independent Auditor's Report

Report on Internal Control Over Financial Reporting and on Compliance and Other Matters Based on an Audit of Financial Statements Performed in Accordance With *Government Auditing Standards*

Report on Compliance for Each Major Federal Program and Report on Internal Control Over Compliance Required by the Uniform Guidance

REGULATORY BASIS FINANCIAL STATEMENTS

	<u>Exhibit</u>
Balance Sheet – Regulatory Basis	А
Statement of Revenues, Expenditures, and Changes in Fund Balances – Governmental Funds – Regulatory Basis	В
Statement of Revenues, Expenditures, and Changes in Fund Balances – Budget and Actual –	D
General and Special Revenue Funds – Regulatory Basis	С
Notes to the Financial Statements	

SCHEDULES

	<u>Schedule</u>
Schedule of Capital Assets (Unaudited)	1
Schedule of Expenditures of Federal Awards	2
Schedule of Findings and Questioned Costs	3
Summary Schedule of Prior Audit Findings	4
Schedule of Selected Information for the Last Five Years – Regulatory Basis (Unaudited)	5

Arkansas

Sen. David Wallace Senate Chair Sen. John Payton Senate Vice Chair



Rep. Jimmy Gazaway House Chair Rep. Richard Womack House Vice Chair

Roger A. Norman, JD, CPA, CFE, CFF Legislative Auditor

LEGISLATIVE JOINT AUDITING COMMITTEE ARKANSAS LEGISLATIVE AUDIT

INDEPENDENT AUDITOR'S REPORT

Clarendon School District No. 6 and School Board Members Legislative Joint Auditing Committee

Report on the Audit of the Financial Statements

Opinions

We have audited the financial statements of each major governmental fund and the aggregate remaining fund information of the Clarendon School District No. 6 (the "District"), as of and for the year ended June 30, 2023, and the related notes to the financial statements, which collectively comprise the District's regulatory basis financial statements as listed in the table of contents.

Unmodified Opinions on Regulatory Basis of Accounting

In our opinion, the accompanying financial statements referred to above present fairly, in all material respects, the respective regulatory basis financial position of each major governmental fund and the aggregate remaining fund information of the District as of June 30, 2023, and the respective regulatory basis changes in financial position thereof and the respective regulatory basis budgetary comparison for the general and special revenue funds for the year then ended in accordance with the financial reporting provisions of Ark. Code Ann. § 10-4-413(c) as provided in Act 2201 of 2005 described in Note 1.

Adverse Opinion on U.S. Generally Accepted Accounting Principles

In our opinion, because of the significance of the matter discussed in the Basis for Adverse Opinion on U.S. Generally Accepted Accounting Principles section of our report, the accompanying financial statements referred to above do not present fairly, in accordance with accounting principles generally accepted in the United States of America, the financial position of the District as of June 30, 2023, or the changes in financial position for the year then ended.

Basis for Opinions

We conducted our audit in accordance with auditing standards generally accepted in the United States of America (GAAS) and the standards applicable to financial audits contained in *Government Auditing Standards*, issued by the Comptroller General of the United States. Our responsibilities under those standards are further described in the Auditor's Responsibilities for the Audit of the Financial Statements section of our report. We are required to be independent of the District, and to meet our other ethical responsibilities, in accordance with the relevant ethical requirements relating to our audit. We believe that the audit evidence we have obtained is sufficient and appropriate to provide a basis for our audit opinions.

Basis for Adverse Opinion on U.S. Generally Accepted Accounting Principles

As described in Note 1 of the financial statements, the financial statements are prepared by the District on the basis of the financial reporting provisions of Ark. Code Ann. § 10-4-413(c) as provided in Act 2201 of 2005, which is a basis of accounting other than accounting principles generally accepted in the United States of America, to meet the requirements of the State of Arkansas. The effects on the financial statements of the variances between the regulatory basis of accounting described in Note 1 and accounting principles generally accepted in the United States of America, although not reasonably determinable, are presumed to be material and pervasive.

Responsibilities of Management for the Financial Statements

Management is responsible for the preparation and fair presentation of these financial statements in accordance with the financial reporting provisions of Ark. Code Ann. § 10-4-413(c) as provided in Act 2201 of 2005, as described in Note 1, to meet the requirements of the State of Arkansas. Management is also responsible for the design, implementation, and maintenance of internal control relevant to the preparation and fair presentation of financial statements that are free from material misstatement, whether due to fraud or error.

In preparing the financial statements, management is required to evaluate whether there are conditions or events, considered in the aggregate, that raise substantial doubt about the District's ability to continue as a going concern for twelve months beyond the financial statement date, including any currently known information that may raise substantial doubt shortly thereafter.

Auditor's Responsibilities for the Audit of the Financial Statements

Our objectives are to obtain reasonable assurance about whether the financial statements as a whole are free from material misstatement, whether due to fraud or error, and to issue an auditor's report that includes our opinions. Reasonable assurance is a high level of assurance but is not absolute assurance and therefore is not a guarantee that an audit conducted in accordance with GAAS and *Government Auditing Standards* will always detect a material misstatement when it exists. The risk of not detecting a material misstatement resulting from fraud is higher than for one resulting from error, as fraud may involve collusion, forgery, intentional omissions, misrepresentations, or the override of internal control. Misstatements are considered material if there is a substantial likelihood that, individually or in the aggregate, they would influence the judgment made by a reasonable user based on the financial statements.

In performing an audit in accordance with GAAS and Government Auditing Standards, we

- exercise professional judgment and maintain professional skepticism throughout the audit.
- identify and assess the risks of material misstatement of the financial statements, whether due to fraud or error, and design and perform audit procedures responsive to those risks. Such procedures include examining, on a test basis, evidence regarding the amounts and disclosures in the financial statements.
- obtain an understanding of internal control relevant to the audit in order to design audit procedures that are appropriate in the circumstances, but not for the purpose of expressing an opinion on the effectiveness of the District's internal control. Accordingly, no such opinion is expressed.
- evaluate the appropriateness of accounting policies used and the reasonableness of significant accounting estimates made by management, as well as evaluate the overall presentation of the financial statements.
- conclude whether, in our judgment, there are conditions or events, considered in the aggregate, that raise substantial doubt about the District's ability to continue as a going concern for a reasonable period of time.

We are required to communicate with those charged with governance regarding, among other matters, the planned scope and timing of the audit, significant audit findings, and certain internal control-related matters that we identified during the audit.

Supplementary Information

Our audit was conducted for the purpose of forming opinions on the financial statements that collectively comprise the District's regulatory basis financial statements. The Schedule of Expenditures of Federal Awards, as required by Title 2 U.S. *Code of Federal Regulations* Part 200, *Uniform Administrative Requirements, Cost Principles, and Audit Requirements for Federal Awards,* is presented for purposes of additional analysis and is not a required part of the regulatory basis financial statements. Such information is the responsibility of management and was derived from and relates directly to the underlying accounting and other records used to prepare the regulatory basis financial statements. The information has been subjected to the auditing procedures applied in the audit of the regulatory basis financial statements and other records used to prepare the regulatory basis financial statements and other records used to prepare the regulatory basis financial statements and other records used to prepare the regulatory basis financial statements and other records used to prepare the regulatory basis financial statements and other records used to prepare the regulatory basis financial statements and other records used to prepare the regulatory basis financial statements or to the regulatory basis financial statements themselves, and other additional procedures in accordance with auditing standards generally accepted in the United States of America. In our opinion, the Schedule of Expenditures of Federal Awards is fairly stated, in all material respects, in relation to the regulatory basis financial statements as a whole.

Other Information

Management is responsible for the other information included in the report. The other information comprises the Schedule of Capital Assets and the Schedule of Selected Information for the Last Five Years – Regulatory Basis but does not include the regulatory basis financial statements, supplementary information, and our auditor's report thereon. Our opinions on the regulatory basis financial statements do not cover the other information, and we do not express an opinion or any form of assurance thereon.

In connection with our audit of the regulatory basis financial statements, our responsibility is to read the other information and consider whether a material inconsistency exists between the other information and the regulatory basis financial statements, or the other information otherwise appears to be materially misstated. If, based on the work performed, we conclude that an uncorrected material misstatement of the other information exists, we are required to describe it in our report.

Other Reporting Required by Government Auditing Standards

In accordance with *Government Auditing Standards*, we have also issued our report dated April 18, 2024 on our consideration of the District's internal control over financial reporting and on our tests of its compliance with certain provisions of laws, regulations, contracts, and grant agreements and other matters. The purpose of that report is solely to describe the scope of our testing of internal control over financial reporting and compliance and the results of that testing, and not to provide an opinion on the effectiveness of the District's internal control over financial reporting or on compliance. That report is an integral part of an audit performed in accordance with *Government Auditing Standards* in considering the District's internal control over financial reporting and compliance.

ARKANSAS LEGISLATIVE AUDIT

Kozuknorman

Roger A. Norman, JD, CPA, CFE, CFF Legislative Auditor

Little Rock, Arkansas April 18, 2024 EDSD25923



Sen. David Wallace Senate ChairSen. John Payton Senate Vice Chair

Rep. Jimmy Gazaway House Chair Rep. Richard Womack House Vice Chair

Roger A. Norman, JD, CPA, CFE, CFF Legislative Auditor

LEGISLATIVE JOINT AUDITING COMMITTEE ARKANSAS LEGISLATIVE AUDIT

REPORT ON INTERNAL CONTROL OVER FINANCIAL REPORTING AND ON COMPLIANCE AND OTHER MATTERS BASED ON AN AUDIT OF FINANCIAL STATEMENTS PERFORMED IN ACCORDANCE WITH GOVERNMENT AUDITING STANDARDS

INDEPENDENT AUDITOR'S REPORT

Clarendon School District No. 6 and School Board Members Legislative Joint Auditing Committee

We have audited, in accordance with the auditing standards generally accepted in the United States of America and the standards applicable to financial audits contained in *Government Auditing Standards* issued by the Comptroller General of the United States, the financial statements of each major governmental fund and the aggregate remaining fund information of the Clarendon School District No. 6 (the "District"), as of and for the year ended June 30, 2023, and the related notes to the financial statements, which collectively comprise the District's regulatory basis financial statements, and have issued our report thereon dated April 18, 2024. We issued an adverse opinion because the District prepared the financial statements on the basis of the financial reporting provisions of Arkansas Code, which is a basis of accounting other than accounting principles generally accepted in the United States of America. The effects on the financial statements of the variances between the regulatory basis of accounting and accounting principles generally accepted in the United States of America, although not reasonably determinable, are presumed to be material and pervasive. However, the financial statements present fairly, in all material respects, the respective regulatory basis financial position of each major governmental fund and the aggregate remaining fund information of the District as of June 30, 2023, and the respective regulatory basis changes in financial position thereof and the respective regulatory basis budgetary comparison for the general and special revenue funds for the year then ended, on the basis of accounting described in Note 1.

Report on Internal Control Over Financial Reporting

In planning and performing our audit of the regulatory basis financial statements, we considered the District's internal control over financial reporting (internal control) as a basis for designing audit procedures that are appropriate in the circumstances for the purpose of expressing our opinions on the regulatory basis financial statements, but not for the purpose of expressing an opinion on the effectiveness of the District's internal control. Accordingly, we do not express an opinion on the effectiveness of the District's internal control.

A *deficiency in internal control* exists when the design or operation of a control does not allow management or employees, in the normal course of performing their assigned functions, to prevent, or detect and correct, misstatements on a timely basis. A *material weakness* is a deficiency, or a combination of deficiencies, in internal control, such that there is a reasonable possibility that a material misstatement of the District's regulatory basis financial statements will not be prevented, or detected and corrected, on a timely basis. A *significant deficiency* is a deficiency, or a combination of deficiencies, in internal control that is less severe than a material weakness, yet important enough to merit attention by those charged with governance.

Our consideration of internal control was for the limited purpose described in the first paragraph of this section and was not designed to identify all deficiencies in internal control that might be material weaknesses or significant deficiencies. Given these limitations, during our audit we did not identify any deficiencies in internal control that we consider to be material weaknesses. However, material weaknesses or significant deficiencies may exist that were not identified.

Report on Compliance and Other Matters

As part of obtaining reasonable assurance about whether the District's regulatory basis financial statements are free from material misstatement, we performed tests of its compliance with certain provisions of the state constitution, state and federal laws and regulations, contracts, and grant agreements, noncompliance with which could have a direct and material effect on the financial statements. However, providing an opinion on compliance with those provisions was not an objective of our audit, and accordingly, we do not express such an opinion. The results of our tests disclosed no instances of noncompliance or other matters that are required to be reported under *Government Auditing Standards*.

Purpose of This Report

The purpose of this report is solely to describe the scope of our testing of internal control and compliance and the results of that testing, and not to provide an opinion on the effectiveness of the entity's internal control or on compliance. This report is an integral part of an audit performed in accordance with *Government Auditing Standards* in considering the entity's internal control and compliance. Accordingly, this communication is not suitable for any other purpose.

ARKANSAS LEGISLATIVE AUDIT

Matt Fink

Matt Fink, CPA Deputy Legislative Auditor

Little Rock, Arkansas April 18, 2024



Sen. David Wallace Senate Chair
Sen. John Payton Senate Vice Chair

Rep. Jimmy Gazaway House Chair Rep. Richard Womack House Vice Chair

Roger A. Norman, JD, CPA, CFE, CFF Legislative Auditor

LEGISLATIVE JOINT AUDITING COMMITTEE ARKANSAS LEGISLATIVE AUDIT

REPORT ON COMPLIANCE FOR EACH MAJOR FEDERAL PROGRAM AND REPORT ON INTERNAL CONTROL OVER COMPLIANCE REQUIRED BY THE UNIFORM GUIDANCE

INDEPENDENT AUDITOR'S REPORT

Clarendon School District No. 6 and School Board Members Legislative Joint Auditing Committee

Report on Compliance for Each Major Federal Program

Opinion on Each Major Federal Program

We have audited the Clarendon School District No. 6's (the "District") compliance with the types of compliance requirements identified as subject to audit in the OMB *Compliance Supplement* that could have a direct and material effect on each of the District's major federal programs for the year ended June 30, 2023. The District's major federal programs are identified in the summary of auditor's results section of the accompanying schedule of findings and questioned costs.

In our opinion, the District complied, in all material respects, with the compliance requirements referred to above that could have a direct and material effect on each of its major federal programs for the year ended June 30, 2023.

Basis for Opinion on Each Major Federal Program

We conducted our audit of compliance in accordance with auditing standards generally accepted in the United States of America (GAAS); the standards applicable to financial audits contained in *Government Auditing Standards* issued by the Comptroller General of the United States (*Government Auditing Standards*); and the audit requirements of Title 2 U.S. Code of Federal Regulations Part 200, Uniform Administrative Requirements, Cost Principles, and Audit Requirements for Federal Awards (Uniform Guidance). Our responsibilities under those standards and the Uniform Guidance are further described in the Auditor's Responsibilities for the Audit of Compliance section of our report.

We are required to be independent of the District and to meet our other ethical responsibilities, in accordance with relevant ethical requirements relating to our audit. We believe that the audit evidence we have obtained is sufficient and appropriate to provide a basis for our opinion on compliance for each major federal program. Our audit does not provide a legal determination of the District's compliance with the compliance requirements referred to above.

Responsibilities of Management for Compliance

Management is responsible for compliance with the requirements referred to above and for the design, implementation, and maintenance of effective internal control over compliance with the requirements of laws, statutes, regulations, rules and provisions of contracts or grant agreements applicable to the District's federal programs.

Auditor's Responsibilities for the Audit of Compliance

Our objectives are to obtain reasonable assurance about whether material noncompliance with the compliance requirements referred to above occurred, whether due to fraud or error, and express an opinion on the District's compliance based on our audit. Reasonable assurance is a high level of assurance but is not absolute assurance and therefore is not a guarantee that an audit conducted in accordance with GAAS, *Government Auditing Standards*, and the Uniform Guidance will always detect material noncompliance when it exists. The risk of not detecting material noncompliance resulting from fraud is higher than for that resulting from error, as fraud may involve collusion, forgery, intentional omissions, misrepresentations, or the override of internal control. Noncompliance with the compliance requirements referred to above is considered material, if there is a substantial likelihood that, individually or in the aggregate, it would influence the judgment made by a reasonable user of the report on compliance about the District's compliance with the requirements of each major federal program as a whole.

In performing an audit in accordance with GAAS, Government Auditing Standards, and the Uniform Guidance, we

- exercise professional judgment and maintain professional skepticism throughout the audit.
- identify and assess the risks of material noncompliance, whether due to fraud or error, and design and perform audit
 procedures responsive to those risks. Such procedures include examining, on a test basis, evidence regarding the
 District's compliance with the compliance requirements referred to above and performing such other procedures as we
 considered necessary in the circumstances.
- obtain an understanding of the District's internal control over compliance relevant to the audit in order to design audit
 procedures that are appropriate in the circumstances and to test and report on internal control over compliance in
 accordance with the Uniform Guidance, but not for the purpose of expressing an opinion on the effectiveness of the
 District's internal control over compliance. Accordingly, no such opinion is expressed.

We are required to communicate with those charged with governance regarding, among other matters, the planned scope and timing of the audit and any significant deficiencies and material weaknesses in internal control over compliance that we identified during the audit.

Report on Internal Control Over Compliance

A deficiency in internal control over compliance exists when the design or operation of a control over compliance does not allow management or employees, in the normal course of performing their assigned functions, to prevent, or detect and correct, noncompliance with a type of compliance requirement of a federal program on a timely basis. A material weakness in internal control over compliance is a deficiency, or a combination of deficiencies, in internal control over compliance, such that there is a reasonable possibility that material noncompliance with a type of compliance requirement of a federal program will not be prevented, or detected and corrected, on a timely basis. A significant deficiency in internal control over compliance is a deficiency, or a combination of deficiencies, in internal control over compliance is a deficiency, or a combination of deficiency in internal control over compliance is a deficiency, or a combination of deficiency in internal control over compliance is a deficiency, or a combination of deficiency in internal control over compliance is a deficiency, or a combination of deficiencies, in internal control over compliance is a deficiency, or a combination of deficiencies, in internal control over compliance with a type of compliance requirement of a federal program that is less severe than a material weakness in internal control over compliance, yet important enough to merit attention by those charged with governance.

Our consideration of internal control over compliance was for the limited purpose described in the Auditor's Responsibilities for the Audit of Compliance section above and was not designed to identify all deficiencies in internal control over compliance that might be material weaknesses or significant deficiencies in internal control over compliance. Given these limitations, during our audit we did not identify any deficiencies in internal control over compliance that we consider to be material weaknesses, as defined above. However, material weaknesses or significant deficiencies in internal control over compliance may exist that were not identified.

Our audit was not designed for the purpose of expressing an opinion on the effectiveness of internal control over compliance. Accordingly, no such opinion is expressed.

The purpose of this report on internal control over compliance is solely to describe the scope of our testing of internal control over compliance and the results of that testing based on the requirements of the Uniform Guidance. Accordingly, this report is not suitable for any other purpose.

ARKANSAS LEGISLATIVE AUDIT

att Fink

Matt Fink, CPA Deputy Legislative Auditor

Little Rock, Arkansas April 18, 2024

CLARENDON SCHOOL DISTRICT NO. 6 MONROE COUNTY, ARKANSAS BALANCE SHEET - REGULATORY BASIS JUNE 30, 2023

	Governmental Funds						
		Ma					
				Special	Other		
		General		Revenue		Aggregate	
ASSETS							
Cash	\$	506,955	\$	490,548	\$	622,954	
Investments		500,000					
Accounts receivable		6,592		128,456			
TOTAL ASSETS	\$	1,013,547	\$	619,004	\$	622,954	
LIABILITIES AND FUND BALANCES Liabilities:							
Accounts payable	\$	49,192	\$	40,159			
Fund Balances:							
Restricted		226,378		578,845			
Assigned		83,737			\$	622,954	
Unassigned		654,240					
Total Fund Balances		964,355		578,845		622,954	
TOTAL LIABILITIES AND							
FUND BALANCES	\$	1,013,547	\$	619,004	\$	622,954	

The accompanying notes are an integral part of these financial statements.

CLARENDON SCHOOL DISTRICT NO. 6 MONROE COUNTY, ARKANSAS STATEMENT OF REVENUES, EXPENDITURES, AND CHANGES IN FUND BALANCES -GOVERNMENTAL FUNDS - REGULATORY BASIS FOR THE YEAR ENDED JUNE 30, 2023

	Major					
	·,			Special		Other
		General		Revenue		Aggregate
REVENUES						
Property taxes (including property tax relief trust distribution)	\$	1,673,216				
State assistance		3,045,267	\$	1,717		
Federal assistance		12,000		2,420,553		
Activity revenues		134,430				
Meal sales				27,030		
Investment income		7,642				
Other revenues		105,810		2,717		
TOTAL REVENUES		4,978,365		2,452,017		
EXPENDITURES						
Regular programs		2,387,991		355,667		
Special education		322,844		146,469		
Career education programs		175,360		3,679		
Compensatory education programs		79,820		66,801		
Other instructional programs		52,733		1,840		
Student support services		315,194		131,862		
Instructional staff support services		357,179		175,915		
General administration support services		296,581		69,416		
School administration support services		264,940		4,906		
Central services support services		236,515		4,906		
Operation and maintenance of plant services		822,024		891,830		
Student transportation services		239,243		2,453		
Other support services		31,900		,		
Food services operations		- ,		382,448		
Community services operations		77,158		3,920		
Facilities acquisition and construction services		,		29,356		
Non-programmed costs		13		-,		
Activity expenditures		144,914				
Debt Service:		,•				
Principal retirement		10,313			\$	210,000
Interest and fiscal charges		1,874			*	146,232
TOTAL EXPENDITURES		5,816,596		2,271,468		356,232
EXCESS OF REVENUES OVER (UNDER) EXPENDITURES		(838,231)		180,549		(356,232)
OTHER FINANCING SOURCES (USES)						
Transfers in		824,489				355,777
Transfers out		(355,777)				(824,489)
Value of financed purchases		22,451				(· · ·)
TOTAL OTHER FINANCING SOURCES (USES)		491,163				(468,712)
EXCESS OF REVENUES AND OTHER SOURCES OVER (UNDER) EXPENDITURES						
AND OTHER USES		(347,068)		180,549		(824,944)
FUND BALANCES - JULY 1		1,311,423		398,296		1,447,898
FUND BALANCES - JUNE 30	\$	964,355	\$	578,845	\$	622,954

The accompanying notes are an integral part of these financial statements.

CLARENDON SCHOOL DISTRICT NO. 6 MONROE COUNTY, ARKANSAS STATEMENT OF REVENUES, EXPENDITURES, AND CHANGES IN FUND BALANCES -BUDGET AND ACTUAL - GENERAL AND SPECIAL REVENUE FUNDS - REGULATORY BASIS FOR THE YEAR ENDED JUNE 30, 2023

	General			Special Revenue										
		Budget	Actual		Variance Favorable (Unfavorable)		Favorable			Budget		Actual		Variance Favorable Infavorable)
REVENUES														
Property taxes (including property tax relief trust distribution)	\$	2,649,000	\$	1,673,216	\$	(975,784)	•	4	•		•			
State assistance		2,714,929		3,045,267		330,338	\$	1,700	\$	1,717	\$	17		
Federal assistance		86,000		12,000		(74,000)		2,804,336		2,420,553		(383,783)		
Activity revenues Meal sales				134,430		134,430		19 500		27.020		9 5 2 0		
Investment income		9,000		7,642		(1 250)		18,500		27,030		8,530		
Other revenues		9,000 20,000		7,642 105,810		(1,358) 85,810				2,717		2,717		
Other revenues		20,000		105,610		05,010				2,111		2,111		
TOTAL REVENUES		5,478,929		4,978,365		(500,564)		2,824,536		2,452,017		(372,519)		
EXPENDITURES														
Regular programs		2,273,790		2,387,991		(114,201)		326,813		355,667		(28,854)		
Special education		323,573		322,844		729		267,167		146,469		120,698		
Career education programs		178,039		175,360		2,679				3,679		(3,679)		
Compensatory education programs		146,077		79,820		66,257		49,964		66,801		(16,837)		
Other instructional programs		55,400		52,733		2,667				1,840		(1,840)		
Student support services		320,661		315,194		5,467		196,882		131,862		65,020		
Instructional staff support services		370,446		357,179		13,267		187,785		175,915		11,870		
General administration support services		298,667		296,581		2,086		68,878		69,416		(538)		
School administration support services		263,474		264,940		(1,466)				4,906		(4,906)		
Central services support services		205,287		236,515		(31,228)				4,906		(4,906)		
Operation and maintenance of plant services		842,341		822,024		20,317		1,227,288		891,830		335,458		
Student transportation services		290,991		239,243		51,748				2,453		(2,453)		
Other support services		18,500		31,900		(13,400)								
Food services operations								370,613		382,448		(11,835)		
Community services operations		58,004		77,158		(19,154)		17,422		3,920		13,502		
Facilities acquisition and construction services								419,430		29,356		390,074		
Non-programmed costs				13		(13)								
Activity expenditures				144,914		(144,914)								
Debt Service:														
Principal retirement		9,667		10,313		(646)								
Interest and fiscal charges		1,568		1,874		(306)								
TOTAL EXPENDITURES		5,656,485		5,816,596		(160,111)		3,132,242		2,271,468		860,774		

Exhibit C

CLARENDON SCHOOL DISTRICT NO. 6 MONROE COUNTY, ARKANSAS STATEMENT OF REVENUES, EXPENDITURES, AND CHANGES IN FUND BALANCES -BUDGET AND ACTUAL - GENERAL AND SPECIAL REVENUE FUNDS - REGULATORY BASIS FOR THE YEAR ENDED JUNE 30, 2023

	General					Special Revenue					
	 Budget		Actual	(Variance Favorable Unfavorable)		Budget		Actual	F	Variance ^F avorable nfavorable)
EXCESS OF REVENUES OVER (UNDER) EXPENDITURES	\$ (177,556)	\$	(838,231)	\$	(660,675)	\$	(307,706)	\$	180,549	\$	488,255
OTHER FINANCING SOURCES (USES) Transfers in Transfers out Value of financed purchases	 6,549,887 (6,947,166)		824,489 (355,777) 22,451		(5,725,398) 6,591,389 22,451		46,802 (46,802)				(46,802) 46,802
TOTAL OTHER FINANCING SOURCES (USES)	 (397,279)		491,163		888,442		0				0
EXCESS OF REVENUES AND OTHER SOURCES OVER (UNDER) EXPENDITURES AND OTHER USES	(574,835)		(347,068)		227,767		(307,706)		180,549		488,255
FUND BALANCES - JULY 1	 1,331,608		1,311,423		(20,185)		393,344		398,296		4,952
FUND BALANCES - JUNE 30	\$ 756,773	\$	964,355	\$	207,582	\$	85,638	\$	578,845	\$	493,207

Exhibit C

1: SUMMARY OF SIGNIFICANT ACCOUNTING POLICIES

A. Reporting Entity

The Board of Education, a seven member group, is the level of government, which has responsibilities over all activities related to public elementary and secondary school education within the jurisdiction of the Clarendon School District (District). There are no component units.

B. Description of Funds

Major governmental funds (per the regulatory basis of accounting) are defined as General and Special Revenue.

<u>General Fund</u> - The General Fund is used to account for and report all financial resources not accounted for and reported in another fund.

<u>Special Revenue Fund</u> - The Special Revenue Fund is used to account for and report the proceeds of specific revenue sources that are restricted or committed to expenditure for specified purposes other than debt service. The Special Revenue Fund includes federal revenues and related expenditures, restricted for specific educational programs or projects, including the District's food services operations. The Special Revenue Fund also includes required matching for those federal programs, program income required to be used to further the objectives of those programs, and transfers from the general fund to supplement such programs.

Other governmental funds, presented in the aggregate, consist of the following:

<u>Capital Projects Fund</u> – The Capital Projects Fund is used to account for and report financial resources that are restricted, committed, or assigned to expenditure for capital outlays including the acquisition or construction of capital facilities and other capital assets. The Capital Projects Fund excludes those types of capital-related outflows financed by proprietary funds or for assets that will be held in trust for individuals, private organizations, or other governments.

<u>Debt Service Fund</u> – The Debt Service Fund is used to account for and report financial resources that are restricted, committed, or assigned to expenditure for principal and interest.

C. Measurement Focus and Basis of Accounting

The financial statements are prepared in accordance with a regulatory basis of accounting (RBA). This basis of accounting is prescribed by Ark. Code Ann. § 10-4-413(c) and requires that financial statements be presented on a fund basis with, as a minimum, the general fund and special revenue fund presented separately and all other funds included in the audit presented in the aggregate. The law also stipulates that the financial statements consist of a balance sheet; a statement of revenues, expenditures, and changes in fund balances; a comparison of the final adopted budget to the actual expenditures for the general fund and special revenue funds of the entity; notes to financial statements; and a supplemental schedule of capital assets, including land, buildings, and equipment. The law further stipulates that the State Board of Education shall promulgate the rules necessary to administer the regulatory basis of presentation.

The RBA is not in accordance with generally accepted accounting principles (GAAP). GAAP require that basic financial statements present government-wide financial statements. Additionally, GAAP require the following major concepts: Management's Discussion and Analysis, accrual basis of accounting for government-wide financial statements, including depreciation expense, modified accrual basis of accounting for fund financial statements, separate financial statements for fiduciary fund types and other requirements for fiduciary fund types, separate identification of special and extraordinary items, inclusion of capital assets, leases, and debt in the financial statements, inclusion of the net pension liability in the financial statements, specific procedures for the identification of major governmental funds, and applicable note disclosures. The RBA does not require government-wide financial statements or the previously identified concepts.

1: SUMMARY OF SIGNIFICANT ACCOUNTING POLICIES (Continued)

C. Measurement Focus and Basis of Accounting (Continued)

The accompanying financial statements are presented on a fund basis. A fund is defined as a fiscal and accounting entity with a self-balancing set of accounts, which are segregated for purposes of recording specific activities or attaining certain objectives. Major governmental funds are defined as general and special revenue, and such funds are presented separately in the financial statements. All other governmental funds are presented in the aggregate. Fiduciary fund types are presented in a separate column in the Balance Sheet – Regulatory Basis. Revenues are reported by major sources and expenditures are reported by major function. Other transactions, which are not reported as revenues or expenditures, are reported as other financing sources and uses. Transactions related to the recording of installment contracts and financed purchases are reported as other financial statements.

D. Revenue Recognition Policies

Revenues are recognized when they become susceptible to accrual in accordance with the RBA, except for property taxes (see Note 1 F below).

E. Capital Assets

Information on capital assets and related depreciation is reported at Schedule 1. Capital assets are capitalized at historical cost or estimated historical cost, if actual data is not available. Capital assets purchased are recorded as expenditures in the applicable fund at the time of purchase. Donated capital assets are reported at acquisition value when received. The District maintains a threshold level of \$1,000 for capitalizing equipment. Library holdings are not capitalized.

No salvage value is taken into consideration for depreciation purposes. All capital assets, other than land and construction in progress, are depreciated using the straight-line method over the following useful lives:

Asset Class	Estimated Useful Life in Years						
Improvements/infrastructure	20						
Buildings	50						
Equipment	5-20						

F. Property Taxes

Property taxes are levied (tax rates are established) in November of each year based on property assessment (real and personal) that occurred within a specific period of time beginning January 1 of the same year. Property taxes are collectible beginning the first business day of March of the year following the levy date and are considered delinquent after October 15 of the same calendar year.

Amendment no. 74 to the Arkansas Constitution established a uniform minimum property tax millage rate of 25 mills for maintenance and operation of public schools. Ark. Code Ann. § 26-80-101 provides the uniform rate of tax (URT) shall be assessed and collected in the same manner as other school property taxes, but the net revenues from the URT shall be remitted to the State Treasurer and distributed by the State to the county treasurer of each county for distribution to the school districts in that county. For reporting purposes, URT revenues are considered property taxes.

- G. Fund Balance Classifications
 - 1. Restricted fund balance represents amounts that are restricted to specific purposes when constraints placed on the use of resources are either (a) externally imposed by creditors (such as through bond covenants), grantors, contributors, or laws or regulations of other governments; or (b) imposed by law through constitutional provisions or enabling legislation.

1: SUMMARY OF SIGNIFICANT ACCOUNTING POLICIES (Continued)

G. Fund Balance Classifications (Continued)

- 2. Assigned fund balance represents amounts that are constrained by the District's *intent* to be used for specific purposes, but are neither restricted nor committed.
- 3. Unassigned fund balance represents amounts that have not been assigned to other funds and that has not been restricted, committed, or assigned to specific purposes within the general fund. This classification can also include negative amounts in other governmental funds, if expenditures incurred for specific purposes exceeded the amounts restricted, committed, or assigned to those purposes.

H. Budget and Budgetary Accounting

The District is required by state law to prepare an annual budget. The annual budget is prepared on a fiscal year basis. The District does not prepare and submit amended budgets during the fiscal year. The State Department of Education's regulations allow for the cash basis or the modified accrual basis. However, the majority of the school districts employ the cash basis method.

The District budgets intra-fund transfers. Significant variances may result in the comparison of transfers at the Statement of Revenues, Expenditures, and Changes in Fund Balances – Budget and Actual – General and Special Revenue Funds – Regulatory Basis because only interfund transfers are reported at the Statement of Revenues, Expenditures, and Changes in Fund Balances – Governmental Funds – Regulatory Basis. Additionally, the District routinely budgets restricted federal programs as part of the special revenue fund.

Budgetary perspective differences are not considered to be significant, because the structure of the information utilized in preparing the budget and the applicable fund financial statements is essentially the same.

I. Stabilization Arrangements

The District's Board of Education has not formally set aside amounts for use in emergency situations or when revenue shortages or budgetary imbalances arise.

J. Minimum Fund Balance Policies

The District's Board of Education has not formally adopted a minimum fund balance policy.

K. Fund Balance Classification Policies and Procedures

The Superintendent, in conjunction with other management and accounting personnel, is authorized to assign amounts to a specific purpose. The District's Board of Education has not adopted a formal policy addressing this authorization.

The District's revenues, expenditures, and fund balances are tracked in the accounting system by numerous sources of funds. The fund balances of these sources of funds are combined to derive the District's total fund balances by fund. It is uncommon for an individual source of funds to contain restricted and unrestricted (committed, assigned, or unassigned) funds. The District does not have a policy addressing whether it considers restricted or unrestricted amounts to have been spent when expenditures are incurred for purposes for which both restricted and unrestricted amounts are available. District personnel decide which resources (source of funds) to use at the time expenditures are incurred. For classification of fund balance amounts, restricted resources to use within the unrestricted fund balances when committed, assigned, or unassigned fund balances are available. When expenditures are incurred for purposes for which amounts in any of the unrestricted fund balance classifications could be used, committed amounts are reduced first, followed by assigned amounts, and then unassigned amounts.

1: SUMMARY OF SIGNIFICANT ACCOUNTING POLICIES (Continued)

L. Encumbrances

The District does not utilize encumbrance accounting.

2: CASH DEPOSITS WITH FINANCIAL INSTITUTIONS

Cash deposits are carried at cost (carrying value). A comparison of the bank balance and carrying value is as follows:

	 Carrying Amount	Bank Balance		
Insured (FDIC) Collateralized: Collateral held by the District's agent, pledging	\$ 250,000	\$	250,000	
bank or pledging bank's trust department or agent in the District's name	1,865,723		2,040,498	
Total Deposits	\$ 2,115,723	\$	2,290,498	

The above total deposits do not include cash of \$4,734, which was held in the Lee County Treasury. The above total deposits include certificates of deposit of \$500,000 reported as investments and classified as nonparticipating contracts.

3: ACCOUNTS RECEIVABLE

Accounts receivable at June 30, 2023, were comprised of the following:

	Governmental Funds						
		Ma	jor				
				Special			
Description	G	eneral	F	Revenue			
State assistance	\$	592					
Federal assistance		6,000	\$	128,456			
Totals	\$	6,592	\$	128,456			
			-				

4: ACCOUNTS PAYABLE

Accounts payable at June 30, 2023, were comprised of the following:

		Governmental Funds				
		Major				
			5	Special		
Description	0	eneral	R	evenue		
Vendor payables	\$	49,192	\$	40,159		

5: COMMITMENTS

The District was contractually obligated for the following at June 30, 2023:

A. Construction Contracts

Project Name	Estimated Completion Date	Contr	act Balance
Clarendon Elementary HVAC	July 1, 2024	\$	9,207
Clarendon Auditorium HVAC	July 1, 2024		111,541

B. Lease (lease of nonfinancial assets with initial noncancelable lease terms in excess of one year)

General description of lease and leasing arrangements: The District entered into a lease on February 13, 2023, for six buses. The lease requires three annual payments of \$167,920, and a final payment of \$278,500 with the first payment due July 15, 2023, and continuing annually thereafter.

- 1. Future minimum lease payments (aggregate) at June 30, 2023: \$782,260
- 2. Future minimum lease payments for the succeeding years:

Year Ended June 30,		Amount
0004	•	
2024	\$	167,920
2025		167,920
2026		167,920
2027		278,500
Total	\$	782,260

Lease payments, which were related to a previous lease, were approximately \$125,013 for the year ended June 30, 2023.

5: COMMITMENTS (Continued)

C. Long-term Debt Issued and Outstanding

The District is presently paying on the following long-term debt:

Date of Issue	Date of Final Maturity	Rate of Interest		Amount Authorized Ind Issued		Debt utstandi ne 30, 20	0		iies 2023		
Bonds											
4/1/20	2/1/47	1.75 - 3%	\$	1,045,000	\$	955	,000,	\$		90,000	
6/1/20	2/1/47	1 - 2.125%		2,035,000		1,950				85,000	
11/1/21	2/1/47	.45 - 2.125%		5,165,000		5,050	,000		1	15,000	
Total Bo	onds			8,245,000		7,955	,000		2	90,000	
Direct Borro	wings										
11/6/19	11/6/24	6.36%		6,738		2	,131			4,607	
11/19/20	11/19/25	6.36%		23,866		12,477				11,389	
7/5/22	7/5/27	6.349%		6,738		5	,658	1,080			
3/2/23	3/2/28	7.845%		15,713		15	,066			647	
Total Di	irect Borrowing	S		53,055		35	,332			17,723	
Total Long-Term Debt			\$	8,298,055	\$	7,990	,332	\$	3	07,723	
Changes in L	_ong-term Debt										
	Balance July 1, 20					ed Retired		Balance June 30, 2023			
Bonds payal	ble	\$ 8,16	5,00	0		\$	210,00	00	\$	7,955,000	
Direct Borrov Financed pu		2	2,19	4\$	22,451		10,31	13		35,332	
Total Long-Term Debt		\$ 8,18	8,19	4\$	22,451	\$	220,31	13	\$	7,990,332	

5: COMMITMENTS (Continued)

Future Principal and Interest Payments

Veen Frederi		Bonds		Direct Borrowings						
Year Ended June 30,	Principal	Principal Interest Total		Principal	Interest	Total				
2024	\$ 275,000	\$ 143,107	\$ 418,107	\$ 10,391	\$ 2,159	\$ 12,550				
2025	285,000	140,942	425,942	10,184	1,445	11,629				
2026	275,000	138,608	413,608	6,899	815	7,714				
2027	280,000	136,032	416,032	4,961	426	5,387				
2028	285,000	132,868	417,868	2,897	92	2,989				
2029-2033	1,490,000	608,102	2,098,102							
2034-2038	1,635,000	478,060	2,113,060							
2039-2043	1,820,000	301,413	2,121,413							
2044-2047	1,610,000	91,144	1,701,144							
Totals	\$ 7,955,000	\$ 2,170,276	\$ 10,125,276	\$ 35,332	\$ 4,937	\$ 40,269				

Security for Debt Payments

Ark. Code Ann. § 6-20-1204 specifies procedures to be followed if a school district is delinquent in a payment to the paying agent for bonded debt. As additional security, any delinquent payment for bonded debt will be satisfied by the Division of Elementary and Secondary Education (DESE). Depending on the date of the bond issue, DESE will recover the full amount of any delinquency payment through the withholding of a school district's state funding or a direct payment from the school district. There were no delinquent bond payments incurred by the District during the audit period.

6: PLEDGED REVENUES

The District has pledged a portion of its property taxes to retire bonds of \$8,245,000 issued from April 1, 2020 through November 1, 2021. The bonds were issued for various capital projects. Total principal and interest remaining on the bonds is \$10,125,276, payable through February 1, 2047. Principal and interest paid for the current year and total property taxes pledged for debt service were \$354,800 and \$611,531, respectively. The percentage of property taxes pledged for the current year for principal and interest payments was 58.02 percent.

7: INTERFUND TRANSFERS

The District transferred \$355,777 from the general fund to the other aggregate funds for debt related payments. Additionally, the District transferred \$824,489 from the other aggregate funds (capital projects fund) to the general fund for operating expenditures.

8: RETIREMENT PLAN

Arkansas Teacher Retirement System

Plan Description

The District contributes to the Arkansas Teacher Retirement System (ATRS), a cost-sharing multiple-employer defined benefit pension plan that covers employees of schools and education-related agencies, except certain non-teaching school employees. ATRS, administered by a Board of Trustees, provides retirement and disability benefits, annual cost-of-living adjustments, and death benefits to plan members and beneficiaries. Benefit provisions are established by State law and can be amended only by the Arkansas General Assembly. The Arkansas Teacher Retirement System issues a publicly available financial report that includes financial statements and required supplementary information for ATRS. That report may be obtained by writing to Arkansas Teacher Retirement System, 1400 West Third Street, Little Rock, Arkansas 72201, by calling 501-682-1517, or by visiting the ATRS website at <u>www.artrs.gov</u>.

Funding Policy

ATRS has contributory and noncontributory plans. Contributory members are required by State law to contribute 7% of their salaries. Each participating employer is required by State law to contribute at a rate determined by the Board of Trustees, based on the annual actuarial valuation. The current employer rate is 15% of covered salaries. The District's contributions to ATRS for the year ended June 30, 2023, were \$606,831, equal to the required contributions.

Net Pension Liability

The Division of Elementary and Secondary Education has stipulated that, under the regulatory basis of accounting, the requirements of Governmental Accounting Standards Board Statement no. 68 would be limited to disclosure of the District's proportionate share of the collective net pension liability. The District's proportionate share of the collective net pension liability. The District's proportionate share of the collective net pension date and measurement date) was \$6,127,999.

9: RISK MANAGEMENT

The District is exposed to various risks of loss related to torts; theft of, damage to, and destruction of assets; errors and omissions; injuries to employees; and natural disasters.

The District carries commercial insurance for board liability and student accidents.

The District participates in the Arkansas School Boards Association – Workers' Compensation Trust (the Trust), a selfinsurance trust voluntarily established on July 1, 1994, pursuant to state law. The Trust is responsible for obtaining and administering workers' compensation insurance coverage for its members, as well as obtaining reinsurance coverage for those claims that exceed the standard policy limits. In its administrative capacity, the Trust is responsible for monitoring, negotiating and settling claims that have been filed on behalf of and against member districts. The District contributes annually to this program.

Additionally, the District participates in the Arkansas School Boards Association – Risk Management Program (the Association), a self-insurance program voluntarily established on February 1, 1984, pursuant to state law. The Association is responsible for obtaining and administering insurance coverage for property and vehicles for its members, as well as obtaining reinsurance coverage for those claims that exceed the standard policy limits. In its administrative capacity, the Association is responsible for monitoring, negotiating, and settling claims that have been filed against member districts. The District pays an annual premium for its coverage of buildings, contents, vehicles, and mobile equipment.

The District participates in the Arkansas Fidelity Bond Trust Fund administered by the Governmental Bonding Board. This program provides coverage for actual losses sustained by its members through fraudulent or dishonest acts committed by officials or employees. Each loss is limited to \$300,000 with a \$2,500 deductible. Premiums for coverage are paid by the Chief Fiscal Officer of the State of Arkansas from funds withheld from the Public School Fund.

9: RISK MANAGEMENT (Continued)

Settled claims have not exceeded coverage in any of the past three fiscal years. There were no significant reductions in insurance coverage from the prior year in the major categories of risk.

10: ON-BEHALF PAYMENTS

The allocation of the health insurance premiums paid by the Division of Elementary and Secondary Education to the Employee Benefits Division, on-behalf of the District's employees, totaled \$172,419 for the year ended June 30, 2023.

11: DETAILS OF GOVERNMENTAL FUND BALANCE CLASSIFICATIONS DISPLAYED IN THE AGGREGATE

	Governmental Funds						
	Ma	ajor					
		Special	Other				
Description	General	Revenue	Aggregate				
Fund Balances:							
Restricted for:							
Enhanced student achievement funding	\$ 68,313						
Enhanced student achievement funding matching	88,663						
English-language learners	532						
Child nutrition programs		\$ 73,046					
Medical services		355,409					
Special education programs	14,748	7,878					
Child care program		142,512					
Other purposes	54,122						
Total Restricted	226,378	578,845					
Assigned to:							
Capital projects			\$ 622,954				
Student activities	54,528						
Other purposes	29,209						
Total Assigned	83,737		622,954				
Unassigned	654,240						
Totals	\$ 964,355	\$ 578,845	\$ 622,954				

CLARENDON SCHOOL DISTRICT NO. 6 MONROE COUNTY, ARKANSAS SCHEDULE OF CAPITAL ASSETS FOR THE YEAR ENDED JUNE 30, 2023 (Unaudited)

	Balance June 30, 2023
Nondepreciable capital assets: Land	\$ 41,661
Depreciable capital assets:	
Buildings	14,011,809
Improvements/infrastructure	1,170,881
Equipment	2,802,376
Total depreciable capital assets	17,985,066
Less accumulated depreciation for: Buildings Improvements/infrastructure Equipment Total accumulated depreciation	3,616,674 583,280 1,142,668 5,342,622
Total depreciable capital assets, net	12,642,444
Capital assets, net	\$ 12,684,105

CLARENDON SCHOOL DISTRICT NO. 6 MONROE COUNTY, ARKANSAS SCHEDULE OF EXPENDITURES OF FEDERAL AWARDS FOR THE YEAR ENDED JUNE 30, 2023

Federal Grantor/Pass-Through Grantor/Program or Cluster Title	Federal Assistance Listing Number	Pass-Through Entity Identifying Number	Provided to Subrecipients	al Federal enditures
CHILD NUTRITION CLUSTER			· · · ·	
U. S. Department of Agriculture				
Arkansas Department of Education - School Breakfast Program	10.553	4802		\$ 78,403
National School Lunch Program (Note 5) Arkansas Department of Education - National School Lunch	10.555			4,999
Program Arkansas Department of Human Services - National School	10.555	4802		248,254
Lunch Program (Note 6)	10.555	4802000		30,306
Total for National School Lunch Program				 283,559
Total U. S. Department of Agriculture				 361,962
TOTAL CHILD NUTRITION CLUSTER				 361,962
SPECIAL EDUCATION CLUSTER (IDEA)				
U. S. Department of Education				
Arkansas Department of Education - Special Education -				
Grants to States	84.027A	4802		163,656
Arkansas Department of Education - COVID-19 American	04.007)/	1000		7 000
Rescue Plan - Special Education Grants to States Arkansas Department of Education - Special Education -	84.027X	4802		7,609
Preschool Grants	84.173A	4802		11,654
Total U. S. Department of Education	04.170/	4002		 182,919
				 - /
TOTAL SPECIAL EDUCATION CLUSTER (IDEA)				 182,919
OTHER PROGRAMS				
U. S. Department of Education				
Arkansas Department of Education - COVID-19 - Elementary	04 4050	1000		000 740
and Secondary School Emergency Relief Fund Arkansas Department of Education - COVID-19 - American	84.425D	4802		239,742
Rescue Plan - Elementary and Secondary School Emergency				
Relief Fund	84.425U	4802		901,233
Arkansas State University - COVID-19 - American				
Rescue Plan - Elementary and Secondary School Emergency				
Relief Fund	84.425U	4802		 72,210
Total Education Stabilization Fund				 1,213,185
Arkansas Department of Education - Title I Grants to Local				
Educational Agencies	84.010A	4802		286,723
Rural Education	84.358A			17,461
Arkansas Department of Education - Supporting Effective Instruction State Grants	84.367A	4802		28,226
Arkansas Department of Education - Comprehensive Literacy	04.307A	4002		20,220
Development	84.371C	4802		24,939
Arkansas Department of Education - Student Support and				
Academic Enrichment Program	84.424A	4802		 18,576
Total U. S. Department of Education				 1,589,110
LLS Department of Health and Human Services				
U. S. Department of Health and Human Services Arkansas Department of Education - Cooperative Agreements to				
Promote Adolescent Health Through School-Based HIV/STD				
Prevention and School-Based Surveillance	93.079	4802		133
Total U. S. Department of Health and Human Services				 133
				1 590 242
TOTAL OTHER PROGRAMS				 1,589,243
TOTAL EXPENDITURES OF FEDERAL AWARDS			\$0	\$ 2,134,124

The accompanying notes are an integral part of this schedule.

CLARENDON SCHOOL DISTRICT NO. 6 MONROE COUNTY, ARKANSAS SCHEDULE OF EXPENDITURES OF FEDERAL AWARDS FOR THE YEAR ENDED JUNE 30, 2023

NOTES TO THE SCHEDULE OF EXPENDITURES OF FEDERAL AWARDS

- Note 1: Basis of Presentation The accompanying Schedule of Expenditures of Federal Awards (the "Schedule") includes the federal award activity of Clarendon School District No. 6 (District) under programs of the federal government for the year ended June 30, 2023. The information in this Schedule is presented in accordance with the requirements of Title 2 U.S. *Code of Federal Regulations* (CFR) Part 200, *Uniform Administrative Requirements, Cost Principles, and Audit Requirements for Federal Awards* (Uniform Guidance). Because the Schedule presents only a selected portion of the operations of the District, it is not intended to and does not present the financial position or changes in financial position of the District.
- Note 2: Summary of Significant Accounting Policies Expenditures reported on the Schedule are reported on the regulatory basis of accounting. Such expenditures are recognized following the cost principles contained in the Uniform Guidance, wherein certain types of expenditures are not allowable or are limited as to reimbursement.
- Note 3: The District has elected not to use the 10% de minimis indirect cost rate allowed under the Uniform Guidance.
- Note 4: During the year ended June 30, 2023, the District received Medicaid funding of \$99,721 from the Arkansas Department of Human Services. Such payments are not considered Federal awards expended, and therefore, are not included in the above Schedule.
- Note 5: Nonmonetary assistance is reported at the approximate value as provided by the U. S. Department of Defense through an agreement with the U. S. Department of Agriculture.
- Note 6: Nonmonetary assistance is reported at the approximate value as provided by the Arkansas Department of Human Services.

CLARENDON SCHOOL DISTRICT NO. 6 MONROE COUNTY, ARKANSAS SCHEDULE OF FINDINGS AND QUESTIONED COSTS FOR THE YEAR ENDED JUNE 30, 2023

SECTION I - SUMMARY OF AUDITOR'S RESULTS

FINANCIAL STATEMENTS

Types of auditor's reports issued on whether the financial statements audited were prepared in accordance with:

Generally accepted accounting principles (GAAP) - adverse Regulatory basis - unmodified

Internal control over financial reporting:

Material weakness(es) identified?		yes	Х	no
Significant deficiency(ies) identified?		yes	Х	none reported
Noncompliance material to financial statements noted?		yes	Х	no
FEDERAL AWARDS				
Internal control over major federal programs:				
Material weakness(es) identified?		yes	Х	no
Significant deficiency(ies) identified?		yes	Х	none reported
Type of auditor's report issued on compliance for major federal programs: unmodified				
Any audit findings disclosed that are required to be reported in accordance with 2 CFR 200.516(a)?		yes	Х	no
Identification of major federal programs:				
AL Number(s) Name of F	ederal Program	or Clust	er	
	Education Stabili			
Dollar threshold used to distinguish between type A and type B programs:	\$		750,000	
Auditee qualified as low-risk auditee?		yes	Х	no
SECTION II - FINANCIAL STATEMENT	FINDINGS			
No matters were reported.				
SECTION III - FEDERAL AWARD FINDINGS AND	QUESTIONED C	OSTS		
No matters were reported.				

-24-



CLARENDON SCHOOL DISTRICT

Lee R. Vent, Superintendent Dr. Ruby Ellis, Federal Programs Cheryl Smith, CES Principal Bobbie Loewer, CHS Principal P.O. Box 248 Clarendon, AR 72029 Phone:(870) 747-3351 Fax: (870) 747-5963

Board Members: SaShunna Hudson, President David Brown, Vice-President Darren Brown, Secretary David Brown, LeShundara Boose Dr. Marco Middleton, Nikki Skinner

Schedule 4

SUMMARY SCHEDULE OF PRIOR AUDIT FINDINGS FOR THE YEAR ENDED JUNE 30, 2023

FINANCIAL STATEMENTS FINDINGS

There were no findings in the prior audit.

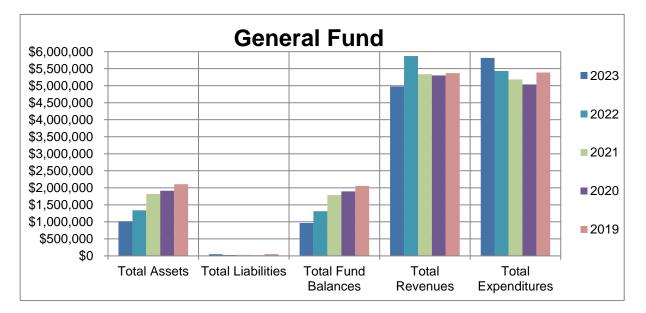
FEDERAL AWARD FINDINGS AND QUESTIONED COSTS

There were no findings in the prior audit.

Schedule 5

CLARENDON SCHOOL DISTRICT NO. 6 MONROE COUNTY, ARKANSAS SCHEDULE OF SELECTED INFORMATION FOR THE LAST FIVE YEARS - REGULATORY BASIS FOR THE YEAR ENDED JUNE 30, 2023 (Unaudited)

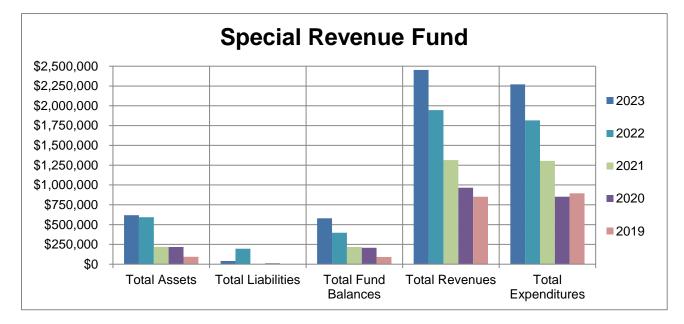
	Year Ended June 30,										
General Fund	2023		2022		2021		2020		2019		
Total Assets	\$	1,013,547	\$	1,339,474	\$	1,816,334	\$	1,912,855	\$	2,104,582	
Total Liabilities		49,192		28,051		29,112		16,052		51,441	
Total Fund Balances		964,355		1,311,423		1,787,222		1,896,803		2,053,141	
Total Revenues		4,978,365		5,870,916		5,338,846		5,300,205		5,370,664	
Total Expenditures		5,816,596		5,433,938		5,182,745		5,037,714		5,390,106	
Total Other Financing Sources (Uses)		491,163		(912,777)		(287,580)		(418,829)		(630,090)	



Schedule 5

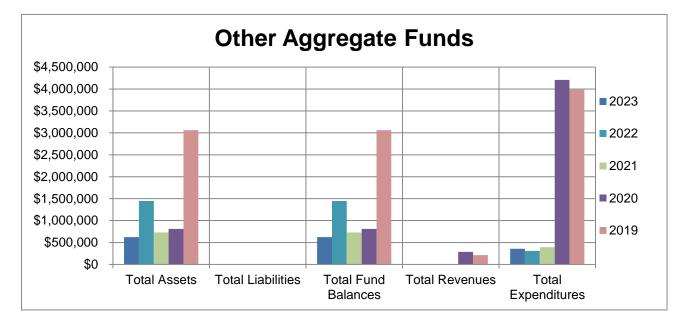
CLARENDON SCHOOL DISTRICT NO. 6 MONROE COUNTY, ARKANSAS SCHEDULE OF SELECTED INFORMATION FOR THE LAST FIVE YEARS - REGULATORY BASIS FOR THE YEAR ENDED JUNE 30, 2023 (Unaudited)

				Year Ended June 30,								
Special Revenue Fund	2023		2022		2021		2020		2019			
Total Assets	\$	619,004	\$	593,857	\$	219,067	\$	217,401	\$	92,892		
Total Liabilities		40,159		195,561		1,620		10,643		501		
Total Fund Balances		578,845		398,296		217,447		206,758		92,391		
Total Revenues		2,452,017		1,946,067		1,315,281		965,620		851,665		
Total Expenditures		2,271,468		1,816,743		1,304,592		851,253		895,002		
Total Other Financing Sources (Uses)				51,525								



CLARENDON SCHOOL DISTRICT NO. 6 MONROE COUNTY, ARKANSAS SCHEDULE OF SELECTED INFORMATION FOR THE LAST FIVE YEARS - REGULATORY BASIS FOR THE YEAR ENDED JUNE 30, 2023 (Unaudited)

Other Aggregate Funds	2023		2022		2021		2020		2019	
Total Assets	\$	622,954	\$	1,447,898	\$	728,546	\$	809,195	\$	3,061,755
Total Liabilities										
Total Fund Balances		622,954		1,447,898		728,546		809,195		3,061,755
Total Revenues				455		400		286,327		212,628
Total Expenditures		356,232		306,007		392,495		4,208,576		4,003,003
Total Other Financing Sources (Uses)		(468,712)		1,024,904		311,446		1,669,689		2,700,090



Schedule 5